

Dott. Angelo Stroppa, Consorzio Tutela Grana Padano Dott. Federico Froldi, Università Cattolica del Sacro Cuore

International Conference on Geographical Indications (ICGI) FAO – Rome, February 20th2025



Grana Padano: the most produced and consumed PDO Cheese (some numbers 2024)



Production 5,635,153 wheels (+3.27% vs 2023),

Average weight wheels 38.91 kg

Dairy farm 3,726

Dairy factory 135

Packaging factory 197

Workers 50,000

Milk 2,953,196 ton (approximately 22.5% of national production)



Territories: of 34 provinces in 5 regions of Northern Italy

Production: Certified milk comes from 21 provinces and is processed in 13

provinces

Approximately 75% of production


Export 2024

52% of production



LIFE Project – The Tough Get Going (TTGG)





Budget: 2,148,987 € (Contribution UE 1,270,869 € - 59%)

Period: 5 years (July 2017 – June 2022)

Coordinator: Dipartimento di energia – Politecnico di Milano















Objective: develop a software to calculate and reduce the environmental footprint (cradle-to-grave approach) of PDO cheeses



European Commission

Not Just the Impact on Global Warming Potential – 16 Environmental Indicators

PFF

Purpose: optimize the environmental and economic performance of the actors involved (farms, dairies and packaging producers) and increase the environmental awareness of individual producers and consumers

Supply chain data collection:

- 67 Dairy farms
- 20 Dairy factories Cheese ripening
- 18 Packaging factories

Environmental impact processing

- PEFCR Dairy (Method EF) Functional unit: 10 g DM; Farm allocation (meat-milk): biophysics; Dairy allocation (milk-whey): mass and DM; Food waste: 8% consumer
- Validation by independent third parties

EDSS Environmental Decision Support System



LIFE TTGG: key environmental results





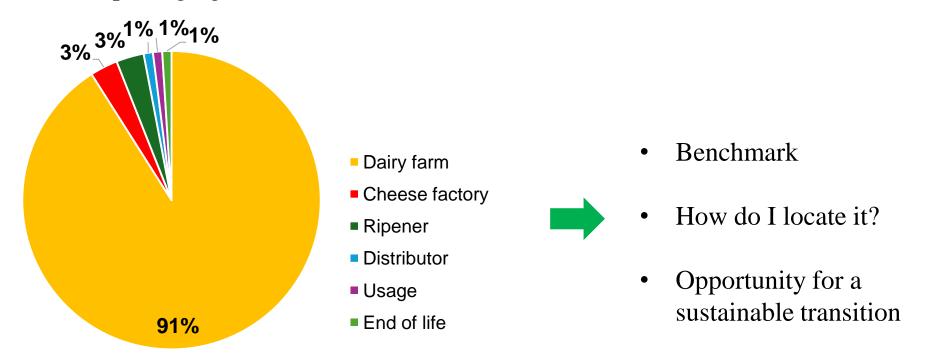


Datasets created and certified «ILCD entry level»:

- 3 datasets for the dairy farms
- 3 datasets for the dairy factories
- 1 dataset for packaging factories



1 average dataset for the Grana Padano PDO supply chain

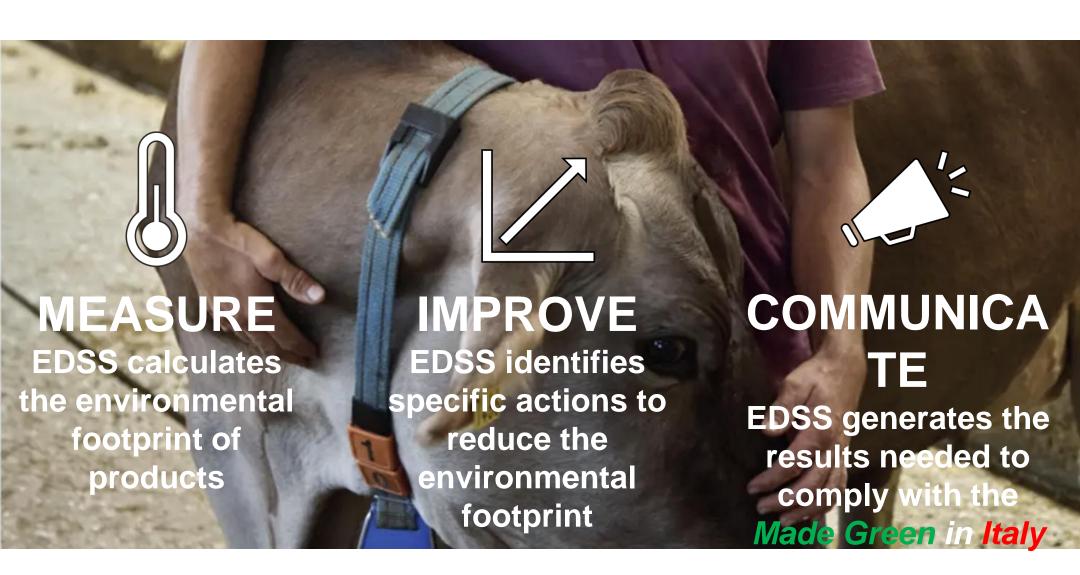


EF 2.0 - weighted results without toxicity



EDSS: the road to sustainable supply chain development








EDSS: specific reports for













Environmental Product Footprint Declaration



Environmental
Footprint Reduction
Actions



Made Green in Italy Scheme









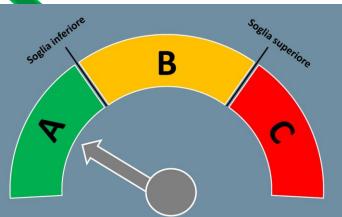














EDSS tool